# Ski Glub of Ireland Glub Holiday 2010 Gourchevel



Front Row (L to R) Eamonn McCormack, Brendan Whelan, Mairead Barnwell, Dr. Derek Freedman, Michele Cronin

Middle Row (L to R) John Harty, Tom Metcalfe, Paul Owens, Justin Neville, Helen O'Neill, Vivienne Nelson

On Stairs (L to R) Dr. Terry McEvoy, Donal Fennell, Charlie Glass, P.J. Lawless

# Aren't smiles great PJ?









# Aren't smiles great PJ?









Getting there PJ – just a little more needed

#### **Skiers extraordinaire**







#### **Charlie and the onlookers**







### Even the blue jacket can't save Tom




### **Our intrepid instructors**







#### So that's what they were up to?



Let me check on your complaint Mr. Glass



Now we must keep this confidential Herr Doctor



Discretion is my middle name Mr. Glass, you have nothing to worry about!



Yet another happy camper!

#### Head gear leaving much to be desired







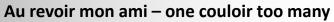
Head lock leaving little to the imagination !!!





### **Terry's Travails**







Sacre Bleu – Lazarus McEvoy



Vivienne : "Let me put your contact details in my phone"



Terry: "You know where you can put them"

#### Not always on their feet





Tom at Level 0




And no pictures of Brendan at all !!!!


#### **Our Gruppenfuhrer**




Never know when you will need his services



So much for ski poles !!



**Extra portions for the Gruppenfuhrer** 




What are the Beatty Babes up to?



Not cut out to be an instructor

### **Hotel Le Peupliers**





The best dressed for dinner !!




It's a deal - €25 excl. coffee and drinks

## The sleepy heads





Vivienne tired of the company !!



As always, nobody was up to the sleepy standard of Herr Doctor!!



Justin about to go to noddy land

# Nice pics













#### **Courchevel Couloirs**



The Courchevel Couloirs can be seen from almost anywhere in Courchevel. They snake down to the right of the Saulire Télépherique (LUM: Looking Up Mountain), thin ribbons of snow separating the ribs of rock. Before attempting the Couloirs for the first time, ski down **Combe de Saulire** (red) and traverse left off the piste (LDM: Looking Down Mountain). One passes successively on the left the exit from: **Panoramique** (between the first two rock outcrops); **Sous-pylons** (right under the cable car); **Emile Allais** (the narrowest); **Grand Couloir** (the widest, and generally considered the easiest); and **Couloir Croix des Verdons** (the most difficult to access). By traversing high off the piste it is possible to get a feel of the snow conditions and watch two or three groups skiing (or falling) down the couloirs.